PROPRIETARY AND CONFIDENTIAL
THE INFORMATION CONTAINED IN THIS DRAWING IS THE SOLE PROPERTY OF AENEAS ELECTRONICS CO., LTD. ANY REPRODUCTION IN PART OR AS A WHOLE WITHOUT THE WRITTEN PERMISSION OF AENEAS ELECTRONICS CO., LTD. IS PROHIBITED

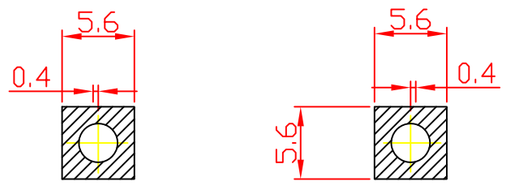

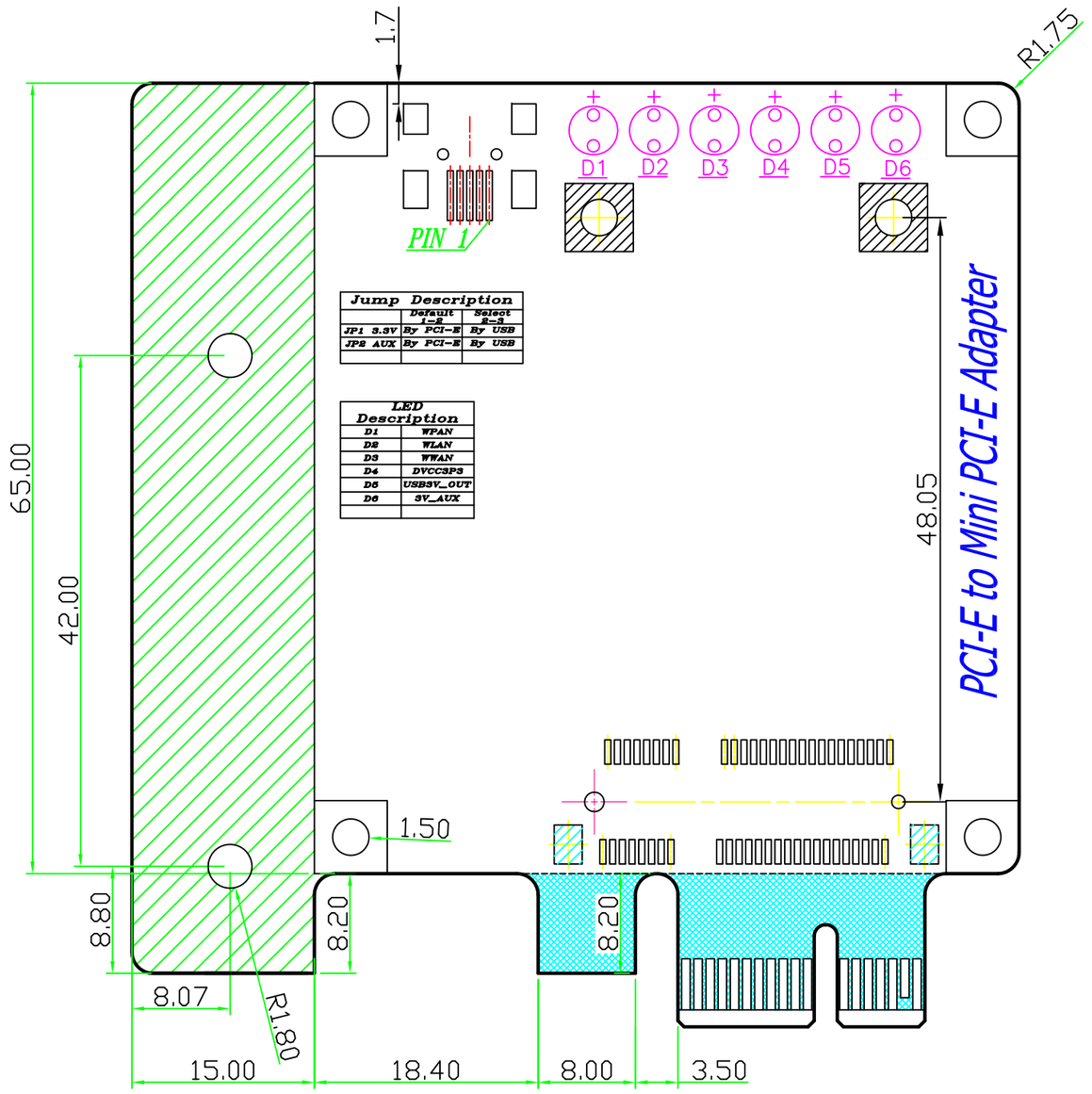

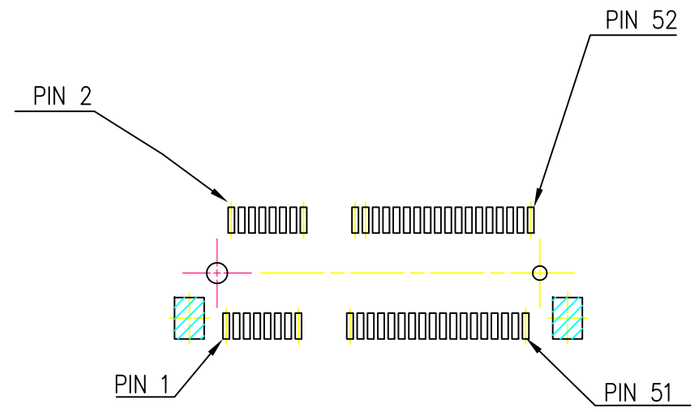

Recommended P.C.Board Layout.
FOR STAND OFF TYPE

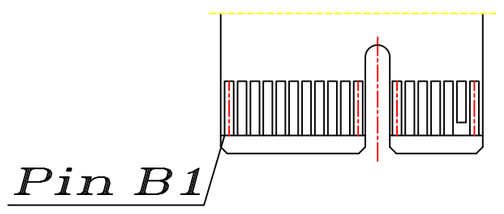

Primary (Component) Side

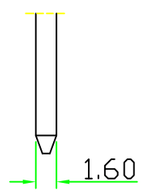

金手指, FR4材質, PCB
板厚 1.6mm

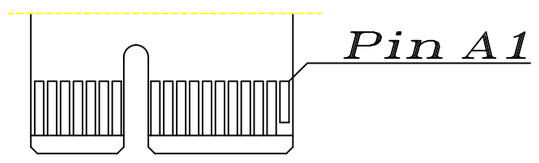

Secondary (Solder) Side



No Copper

APPROVED:	– TOLERANCES –		UNIT: mm	TITLE : Mini PCI–E to PCI–E Adapter	SHEET 1/1
ENGINEER:	General	Angles			
	30~ ±0.25	0° ±3°	SCALE: 1:1	DRAWING NUMBER: A–G–PE–PCBL / Date 2008/August/4th	SIZE A4
CHECKED:	10~30 ±0.20	0.0° ±2°			
DRAWN: Allen Ye	5~10 ±0.15			Bplus Bplus Technology	REV. A/0
	0~5 ±0.10				